



Solutions with you in mind

Q1 2011 Financial Results

Disclaimer

This document includes only summary information and does not intend to be comprehensive. Facts, figures and opinions contained herein, other than historical, are "forward-looking" statements". These statements are based on currently available information and on best estimates and assumptions believed to be reasonable by the Company. These statements involve risks and uncertainties beyond the Company's control. Therefore, actual results may differ materially from those stated by such forward-looking statements. The Company expressly disclaims any obligation to review or update any forward-looking statements, targets or estimates contained in this document to reflect any change in the assumptions, events or circumstances on which such forward-looking statements are based unless so required by applicable law.



Summary – Q1 2011 Financial Results

- Q1 on track to attain the yearly guidance.
- Important to remark that 2010 figures were not impacted by Healthcare Reforms in Spain mostly until June 2010.
- Cost discipline and savings a priority for 2011 (SG&A: -1,1%).
- Positive Net Cash position achieved (Net Debt: € -0,7 MM).
- Improved Free Cash Flow Generation (+26%).

| € rounded million | YTD Mar 2011 | YTD Mar 2010 | % Variation |
|-------------------|-----------------|-----------------|-------------|
| Net Sales | 212,7 | 242,6 | -12,3% |
| ЕВІТ | 37,9 | 62,9 | -39,7% |
| EBITDA | 53,3 | 78,2 | -31,8% |
| Net Income | 30,6 | 51,0 | -40,0% |



Other highlights

Corporate Development

- Aclidinium partnering with Kyorin in Japan.
- Co-branding of roflumilast in Spain with Nycomed.

New Products

- Sativex® launched in Spain, positive recommendation in 6 other countries.
- Roflumilast launch expected in Q4 2011.
- Launch of Actikerall® (LAS41005) in Germany and UK planned for mid 2011.
- Silodyx[®] and Conbriza[®] ramping-up as expected.

Corporate Governance

- AGM held on May 6th. Annual Accounts and € 0,29 dividend approved.
- Eduardo Sanchiz appointed as new CEO as of July 1st.



Income Statement

| € rounded million | YTD Mar 2011 | YTD Mar 2010 | % Variation |
|--|-----------------|-----------------|----------------|
| Net Sales | 212,7 | 242,6 | (12,3%) |
| Gross Profit | 132,9 | 154,8 | (14,1%) |
| % of sales | (62,5%) | 63,8% | |
| Other Income | 23,7 | 29,5 | (19,7%) |
| R&D | (34,8) | (36,5) | (4,7%) |
| % of sales | (16,4%) | (15,0%) | |
| SG&A | (84,1) | (85,0) | (1,1%) |
| % of sales | (39,5%) | (35,0%) | K |
| Other Op. Exp | 0,2 | 0,1 | 100,0% |
| % of sales | 0,1% | 0,0% | |
| EBIT | 37,9 | 62,9 | (39,7%) |
| % of sales | 17,8% | 25,9% | |
| Depreciation | 15,4 | 15,3 | 0,7% |
| % of sales | 7,2% | 6,3% | |
| EBITDA | 53,3 | 78,2 | (31,8%) |
| % of sales | 25,1% | 32,2% | |
| Sale of noncurrent assets / Other | 0,2 | (0,2) | (200,0%) |
| Net financial income / (expenses) | (3,8) | (3,0) | 26.7% |
| Corporate income tax | (3,7) | (8,7) | (57,5%) |
| Net income | 30,6 | 51,0 | (40,0%) |
| Normalized Net Income | 30,6 | 51,0 | (40,0%) |
| Earnings per share (€) ⁽¹⁾ | 0,18 € | 0,31 € | |
| Normalized Earnings per share (€) ⁽¹⁾ | 0,18 € | 0,31 € | |
| Nu. of employees end of period | 2.791 | 3.066 | (9,0%) |

Q1 2010 not affected by Healthcare Reforms in Spain.

Uneven like-to-like sales effect in Q1 due to timing of Healthcare Reforms and price referencing in Spain.

Lower Gross Margin due price erosion, but improved vs FY 2010 (61.9%).

Temporary decline due to timing of studies. High single digit increase expected in 2011.

Cost discipline and savings, a continuous priority in 2011.

EBIT and EBITDA impacted by lower sales.

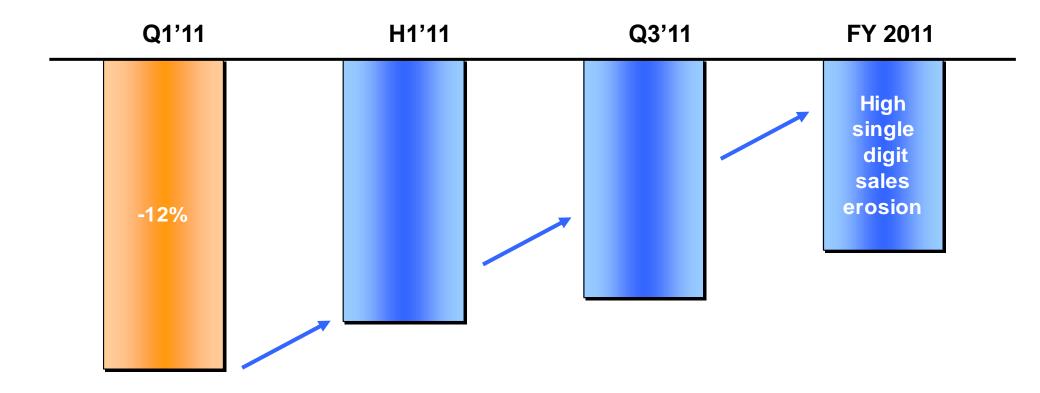
Expected mid teens decline at the end of the year.



⁽¹⁾ Number of shares at the end of the period

2011 Sales Guidance reiterated

Uneven like-to-like pricing comparison due to timing of Healthcare Reforms in 2010



✓ Expected phasing over the 2011 quarters to meet the yearly guidance.



Zoom in – Other Income

Includes amounts related to Actonel® and Conbriza®.

| € rounded million | YTD | YTD |
|--|----------|----------|
| | Mar 2011 | Mar 2010 |
| Revenues under co-promotion agreements | 2,9 | 5,6 |
| Collaboration in product promotion | 6,3 | 6,3 |
| Revenues under co-development agreements | (13,5) | 16,2 |
| Other | 0,9 | 1,4 |
| Total | 23,7 | 29,5 |

Includes:

€ 8,8 MM of co-development costs

€ 4,5 MM of amortisation of upfront payments



Balance Sheet

| € rounded million | March | % | December | |
|---------------------------------|---------|-------|----------|--|
| | 2011 | of BS | 2010 | |
| Goodwill | 271,7 | 17,8% | 271,9 | |
| Intangible assets | 377,9 | 24,7% | 382,8 | |
| Property, plant and equipment | 150,0 | 9,8% | 154,8 | |
| Financial assets | 11,5 | 0,8% | 10,2 | |
| Other non current assets | 190,2 | 12,4% | 189,0 | |
| Total Non Current Assets | 1.001,3 | 65,5% | 1.008,7 | |
| Inventories | 94,4 | 6,2% | 87,9 | |
| Accounts receivables | 105,1 | 6,9% | 103,8 | |
| Cash & equivalents | 303,8 | 19,9% | 312,9 | |
| Other current assets | 24,5 | 1,6% | 23,4 | |
| Total Current Assets | 527,8 | 34,5% | 528,0 | |
| Total Assets | 1.529,1 | | 1.536,7 | |
| | | | | |
| Shareholders equity | 851,3 | 55,7% | 819,3 | |
| Financial debt | 265,2 | 17,3% | 297,5 | |
| Non current liabilities | 206,2 | 13,5% | 206,8 | |
| Current liabilities | 206,4 | 13,5% | 213,1 | |
| Total Equity and Liabilities | 1.529,1 | | 1.536,7 | |
| | | | | |

Net Debt as of 31
March 2011:

€ -0,7 MM *

(positive Net Cash)

Equity now represents nearly 56% of Total Assets.

Cancellation in Q1 of € 30 MM.

^{*} **Net Debt =** € 265,2 MM Financial Debt **-** € 303,8 MM Cash and Equivalents **+** € 37,9 MM Pension Liabilities



Cash Flow

| € rounded million | YTD | YTD |
|--|----------|----------|
| | Mar 2011 | Mar 2010 |
| Profit Before Tax | 34,3 | 59,7 |
| Depreciation and amortisation | 15,4 | 15,3 |
| Change in working capital | (21,3) | (25,3) |
| Other adjustments | 3,1 | (28,4) |
| Cash Flow from Operating Activities (I) | 31,5 | 21,3 |
| Financial Income | 1,8 | 0,4 |
| Investments | (5,7) | (2,4) |
| Divestments | 0,2 | 0,0 |
| Other cash flows | (2,1) | 1,1 |
| Cash Flow from Investing Activities (II) | (5,8) | (0,9) |
| Finance Expense | (3,8) | (4,4) |
| Debt increase/ (decrease) | (30,3) | (32,5) |
| Other cash flows | (0,7) | 2,0 |
| Cash Flow from Financing Activities | (34,8) | (34,9) |
| Cash Flow generated during the period | (9,1) | (14,5) |
| Free Cash Flow (III) = (I) + (II) | 25,7 | 20,4 |

Driven by flow of Corporate Income Tax payments according to Tax autohorities calendar.

Increased CAPEX mainly related to the launch of Sativex®.

Debt reduction of € 30 MM.



Sales by Region

| € rounded million | YTD Mar 2011 | YTD Mar 2010 | % Variation | % of sales |
|------------------------------|-----------------|-----------------|----------------|------------|
| Spain | 118,5 | 137,8 | (14,0%) | 55,7% |
| Rest of Europe | 73,7 | 73,7 | 0,1% | 34,6% |
| Africa, America & Asia (AAA) | 16,9 | 23,0 | (26,3%) | 7,9% |
| Corporate sales | 3,5 | 8,2 | (56,6%) | 1,6% |
| Total | 212,7 | 242,6 | (12,3%) | 100,0% |

lighlights

- Spanish sales in 2010 were not impacted by Healthcare Reforms, mostly until June 2010.
- Stable affiliates performance in the first quarter.
- AAA evolution affected by lower sales to Japan (phasing effect).

Breakdown of the core business

Proprietary productsIn-licensing products

| f rounded million | YTD | YTD | % | Presence | |
|---|----------|----------|-----------|--------------|--------------|
| € rounded million | Mar 2011 | Mar 2010 | Variation | Spain | Intl. |
| Ebastel [®] and others <i>(ebastine)</i> | 30,8 | 34,8 | (11,5%) | ✓ | \checkmark |
| Almogran [®] and others (almotriptan) | 16,3 | 15,4 | 5,8% | \checkmark | \checkmark |
| Plusvent [®] (salmeterol & fluticasone) | 15,4 | 15,9 | (3,1%) | \checkmark | |
| Prevencor® (atorvastatin) | 13,2 | 22,7 | (41,9%) | \checkmark | |
| Esertia [®] (escitalopram) | 12,4 | 17,6 | (29,5%) | \checkmark | |
| Parapres [®] (candesartan cilexetile) | 11,8 | 12,3 | (4,1%) | \checkmark | |
| Airtal [®] and others (aceclofenac) | 8,8 | 11,5 | (23,5%) | \checkmark | \checkmark |
| Tesavel [®] (sitagliptin) + Efficib [®] (sitagliptin+metformin) | 8,2 | 4,8 | 70,8% | \checkmark | |
| Opiren [®] <i>(lansoprazole)</i> | 7,1 | 9,0 | (21,1%) | \checkmark | |
| Solaraze [®] (diclofenac sodium) | 5,4 | 5,3 | 1,9% | | \checkmark |
| Dobupal [®] <i>(venlafaxine)</i> | 5,2 | 8,5 | (38,8%) | ✓ | |
| Balneum [®] (soya oil) | 5,0 | 5,0 | 0,0% | ✓ | ✓ |
| Pantopan [®] <i>(pantoprazole)</i> | 4,6 | 4,7 | (2,1%) | | ✓ |
| Decoderm® and others (fluprednidene) | 4,2 | 4,2 | 0,0% | | ✓ |
| Almax® and others (almagate) | 4,0 | 5,1 | (21,6%) | ✓ | ✓ |
| Other | 60,0 | 66,0 | (9,1%) | ✓ | ✓ |
| Total | 212,7 | 242,6 | (12,3%) | | |



Net Sales breakdown by main Therapeutic Area

| € rounded million | YTD Mar 2011 | YTD Mar 2010 | % Variation |
|-------------------|-----------------|-----------------|----------------|
| Respiratory | 49,4 | 53,4 | (7,5%) |
| Gastrointestinal* | 39,4 | 38,7 | 1,8% |
| CNS | 39,0 | 46,3 | (15,8%) |
| Cardiovascular | 32,3 | 43,4 | (25,6%) |
| Dermatology | 28,2 | 28,8 | (2,1%) |
| Osteomuscular | 15,1 | 18,1 | (16,6%) |
| Urological | 5,0 | 4,3 | 16,3% |
| Other | 4,4 | 9,8 | (55,1%) |
| Total | 212,7 | 242,6 | (12,3%) |

Highlights

- Positive evolution in gastrointestinal and urological.
- Cardiovascular and respiratory have lost momentum driven by trends in Prevencor® and Ebastel®.



^{*} Includes Alimentary tract and Metabolism

Product launches

| Brand | Compound | Indication | Countries | |
|-------------------------|-------------------------------------|--|--------------------------|----------|
| Toctino [®] | Alitretinoin | Severe chronic hand eczema (CHE) | Austria and Italy | √ |
| Silodyx [®] | Silodosin | Benign prostatic hyperplasia (BPH) | Spain | √ |
| Conbriza [®] | Conbriza [®] Bazedoxifene | Osteoporosis | Spain | √ |
| Sativex [®] | Tetrahydro-cannabinol / cannabidiol | Spasticity in multiple sclerosis (MS) | Spain | ✓ |
| Sativex [®] | Tetrahydro-cannabinol / cannabidiol | Spasticity in multiple sclerosis (MS) | Germany, Denmark, Sweden | |
| Solaraze [®] | Diclofenac sodium | Actinic keratosis | Spain | |
| (Undisclosed) | Roflumilast | Chronic obstructive pulmonary disease (COPD) | Spain | |
| Actikerall [®] | LAS41005 | Hyperkeratotic actinic keratosis | Germany and UK | |
| Toctino [®] | Alitretinoin | Severe chronic hand eczema (CHE) | European roll out | |



ATS presentations (I)

Denver, 13th-18th May 2011



Aclidinium bromide

Sunday, 15 May – The following study results will be presented:

- Safety And Tolerability Of Twice Daily Aclidinium Bromide In COPD Patients: ACCORD COPD I.
- Safety And Pharmacokinetics Of Multiple Doses Of Aclidinium Bromide Administered Twice Daily In Healthy Volunteers.
- Improvements In Quality Of Life And Dyspnea In COPD Patients With Twice-Daily Aclidinium.
- Aclidinium Bromide In Patients With Chronic Obstructive Pulmonary Disease: Efficacy And Safety Results From ATTAIN.
- Twice-Daily Aclidinium Bromide In COPD Patients: Nighttime Symptoms And Rescue Medication Use In ACCORD COPD I.
- Functional Profile Of Aclidinium Bromide In Isolated Human Bronchi And Left Atria.



ATS presentations (II)

Denver, 13th-18th May 2011



Aclidinium bromide

Monday, 16 May – The following study results will be presented:

- Aclidinium Partially Prevents Human Lung Fibroblast Activation In Vitro.
- Effects Of Aclidinium Bromide On Respiratory Function In Guinea Pigs Exposed To Cigarette Smoke For 6 Months.
- Effects Of Aclidinium Bromide On Airway Remodeling In Guinea Pigs Exposed To Cigarette Smoke For 6 Months.
- Cigarette Smoke-Induced Fibroblast Activation Is Attenuated By Aclidinium In Vitro.



Two major filings expected in 2011

Aclidinium bromide

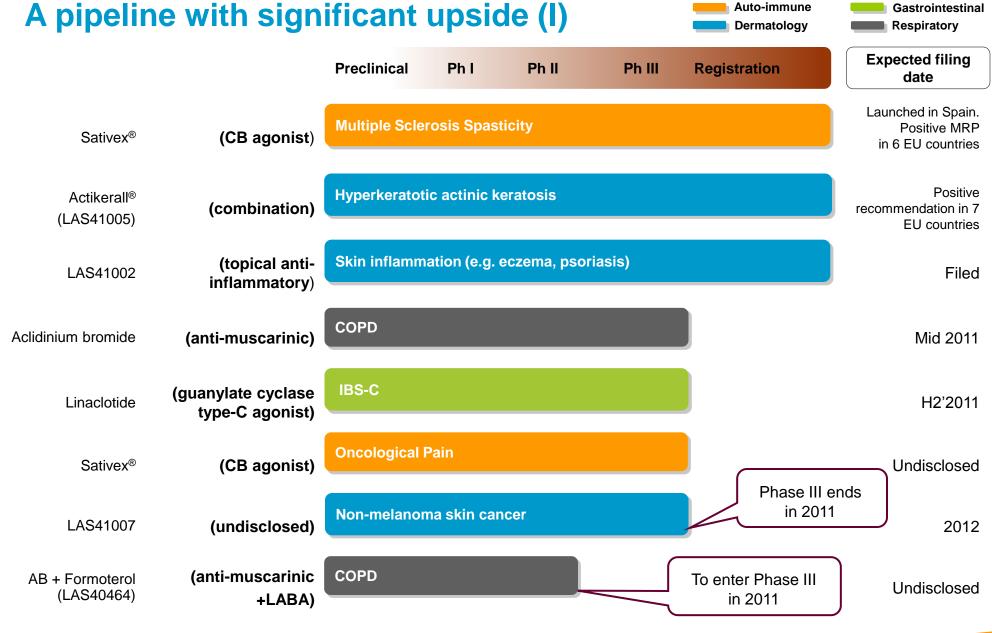
- Well positioned to be the 2nd LAMA in the COPD market.
- Convenient Genuair® MDPI device.
- FDA and EMA filing expected in mid 2011.
- Further data to be presented at ATS and ERS.
- Aclidinium + formoterol combination to start phase III in H2 2011.

Linaclotide

- First-in-class treatment developed for IBS-C (no product approved by EMA so far).
- Co-primary endpoints and all main secondary endpoints required by EMA were met (including 26-week end-points).
- Almirall plans to file in Europe in second half 2011.
- Further data to be presented at UEGW.

MDPI: multidose dry powder inhaler | ATS: American Thoracic Society | ERS: European Respiratory Society | IBS-C: Irritable bowel syndrome with associated constipation | UEGW: United European Gastroenterology Week





IBS-C: Irritable Bowel Syndrome with associated Constipation | AB: aclidinium bromide

MRP: Mutual recognition procedure



A pipeline with significant upside (II)

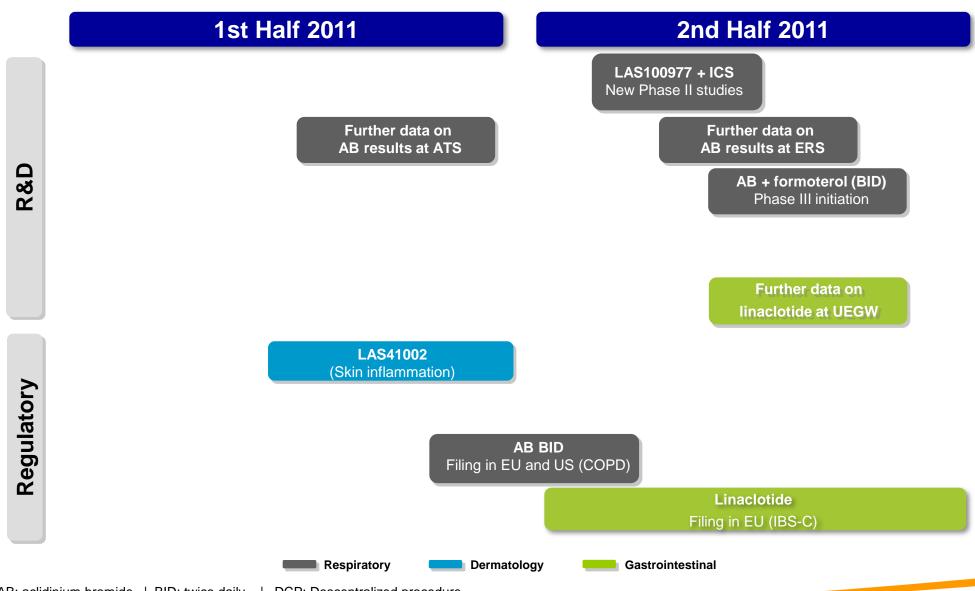


| | | Preclinical | Ph I | Ph II | Ph III | Registration | Expected filing date |
|-------------------------------|-------------------|---------------|------|-------|-------------------------------------|--------------|----------------------|
| LAS40171 (LAS100977 + ICS) | (OD LABA + ICS) | Asthma / COF | PD | | | | >2014 |
| LAS41003 | (combination) | Infected ecze | ma | | | | 2013 |
| LAS41004 | (combination) | Psoriasis | | | | | 2014 |
| LAS186323 | (DHODH inhibitor) | RA/MS | | | | | Undisclosed |
| LAS189913 | (S1P1) | MS | | | | | Undisclosed |
| LAS190792 | MABA | COPD | | | enter into clinio ase in H1'2012 | | >2014 |

ICS: inhaled corticosteroid | RA: Rheumatoid Arthritis | MS: Multiple Sclerosis | MABA: muscarinic antagonist beta agonist



Newsflow during 2011



Almirall

2011 Outlook confirmed

Barring unforeseen circumstances

Guidance **Key drivers** Carry over effect of 2010 price High single digit decline **Net Sales** pressures. Need to invest in late-stage pipeline High single digit increase R&D to set the basis for long-term growth. Cost focus, a key priority throughout Single digit decline SG&A 2011. **Normalized Net** Sales erosion and higher R&D Mid teens decline expenses. Income

√ The Outlook does not include new business development agreements.



Projected key deliverables in 2011

Operations

Partnering of aclidinium in

Corporate Development

Two major filings: aclidinium and linaclotide.

R&D and Regulatory

- Launch of Sativex® in Denmark, Germany and Sweden.
- Continue roll out of Toctino[®].
- Launch of Solaraze[®] in Spain.
- Launch of Actikerall[®] in Germany and UK.
- Continued productivity improvements.

 Continue track record in licensing-in around core

Europe.

therapies.

Explore acquisition opportunities.

- Aclidinium + formoterol combination enters phase III in 2011.
- LAS100977 (OD LABA) + ICS progressing in phase II.
- Continue development of MABA*.



^{*} MABA: muscarinic antagonist beta agonist

For further information, please contact:

Jordi Molina, Head of Investor Relations
Ph. +34 93 291 3087
jordi.molina@almirall.com

Or visit our website: www.almirall.com

