



Solutions with you in mind

Q1 2017 Financial Results and Business Update

May 8th 2017

Disclaimer

This document has been prepared by Almirall, S.A. (the "Company") exclusively for use during the presentation. This document includes only summary information and does not intend to be comprehensive. This document may not be disclosed or published nor used by any person or entity or any reason without the prior, express written consent of the Company. Information in this document about the price at which securities issued by the Company have been purchased or sold in the past, or information about the yield on securities issued by the Company cannot be relied upon as a guide to the future performance of the Company's securities.

Forward looking information, opinions and statements contained herein are based on the Company's estimates (using assumptions that the Company believes to be reasonable) and on sources believed to be reliable by the Company, but have not been verified by independent experts. The Company does not warrant the completeness, timeliness or accuracy of any such information, opinions and statements, and, accordingly, no reliance should be placed on them in this connection.

Certain statements contained herein that are not historical facts are forward-looking statements. Such forward-looking statements are based on current expectations and projections about future events and are subject to various risks and uncertainties, many of which are difficult to predict and are beyond the control of the Company. Therefore, actual results may differ materially from those discussed in, or implied by, such forward-looking statements. Except to the extent required by the applicable law, the Company expressly disclaims any obligation to revise or update any forward-looking statements, the expectations of the Company, the conditions or circumstances on which the forward-looking statements are based, or any other information or data included herein.

This document does not constitute an offer or invitation to acquire or subscribe for securities, in accordance with the provisions of the Spanish Law 24/1998, of 28 July, on the Securities Market and its regulations. Furthermore, this document does not constitute a purchase, sale or swap offer, nor a request for a purchase, sale or swap offer for securities, or a request for any vote or approval in any other jurisdiction.



Agenda: Q1 2017 Financial Results



1	Q1 2017 Highlights	Eduardo Sanchiz, Chief Executive Officer
2	Financial review	David Nieto, Executive Vice President, Finance, CFO
3	Derma review	Alfonso Ugarte, Executive Vice President, Global Commercial Strategy
4	R&D evolution	Dr. Bhushan Hardas, Executive Vice President, Research & Development, CSO
5	Q1 Closing remarks	Eduardo Sanchiz, Chief Executive Officer





Q1 2017 Highlights



Eduardo Sanchiz CEO

Q1 2017 at a glance

Operational performance

- Total Revenues +4.8% and EBITDA +0.4% on track with our expectations for Q1 2017
- Good Dermatology performance in EU, growing at +6.8%

US Affiliate

 Revenues adversely impacted by significant wholesaler inventory destocking of ActiclateTM

Dermatology pipeline evolution

- CHMP positive recommendation for DMF (Skilarence[®]) in April as a firstline treatment for Psoriasis
- Tildrakizumab (Psoriasis) submitted for registration with EMA in March
- Strengthening Thermi EU indications

Business development in Q1

 Development and commercialization of products in the Aesthetics field

SYMATESE

Maintained healthy Balance Sheet to support M&A strategy



Further strengthening the global management team

Dr Bhushan Hardas

Executive Vice President R&D, Chief Scientific Officer (CSO), and member of the Management Board

- Dermatologist by training, with a PhD and an MBA. Previously 10 years at Merz Pharmaceuticals and 3 years at Allergan.





Vladimir Paul-Blanc

President & General Manager at Thermi an Almirall Company

- 13 years' experience, an accomplished executive, specialised in the aesthetic energy device field. Last position as Head of Solta Medical (the aesthetics energy device division of Valeant Pharmaceuticals).





Q1 2017 Financial highlights



David Nieto CFO

Q1 2017 Financial highlights



Highlights

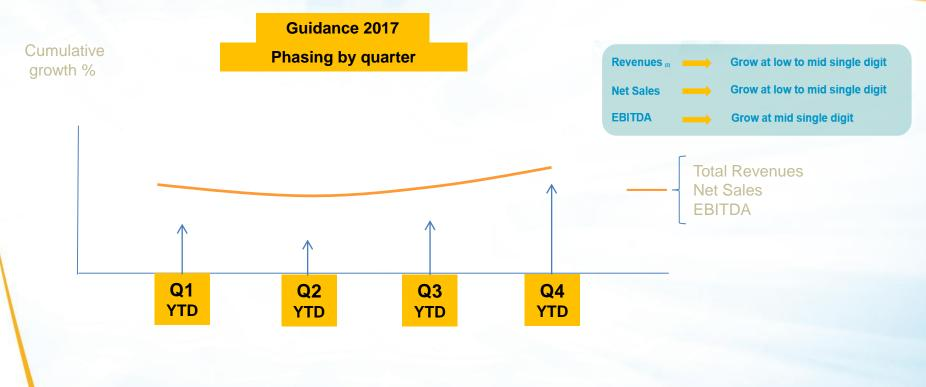
- Total Revenues growing at +4.8%
- EU dermatology performance +6.8%
- Continued strong focus on SG&A cost control
- EBITDA margin above same period 2016

Challenges

 Net Sales negatively impacted by inventory reduction within the channel in US Dermatology business



Quarterly phasing expectations through 2017(1)



(1) In constant exchange rates(2) Net sales + Other Income



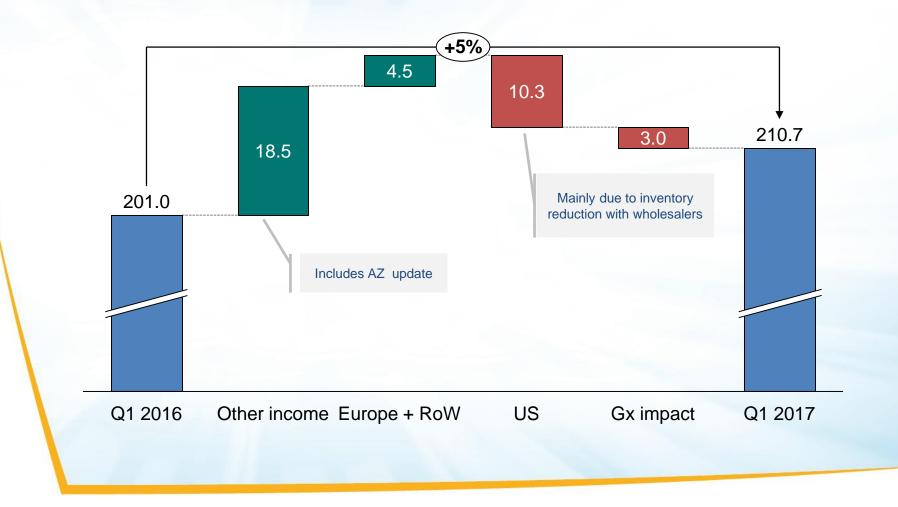
Q1 2017 – P&L



€ Million	YTD Mar 2017	YTD Mar 2016	% var
Total Revenues	210.7	201.0	+5%
Net Sales	176.1	184.9	(5%)
Other Income	34.6	16.1	+115%
Gross Profit	114.8	130.3	(12%)
% of sales	65%	70%	
R&D	(24.2)	(19.2)	+26%
% of sales	(14%)	(10%)	
SG&A	(97.2)	(94.7)	+3%
% of sales	(55%)	(51%)	
SG&A w/o Depreciation	(75.0)	(76.1)	(1%)
% of sales	(43%)	(41%)	
EBITDA	55.0	54.8	+0%
% of sales	31%	30%	
EBIT	28.3	32.4	(13%)
% of sales	16%	18%	
Net Income	19.6	21.7	(10%)



Total revenues evolution Q1 2017 vs. Q1 2016 (€m)





Q1 2017 – Balance Sheet

€ Million	March 2017	% of BS	December 2016
			19
Goodwill	431.1	16%	432.8
Intangible assets	974.5	35%	993.0
Property, plant and equipment	129.5	5%	132.3
Financial assets	163.4	6%	194.4
Other non current assets	331.4	12%	327.5
otal Non Current Assets	2,029.9	73%	2,080.0
Inventories	88.1	3%	91.0
Accounts receivable	216.0	8%	130.6
Cash & cash equivalents	396.8	14%	466.7
Other current assets	50.2	2%	50.2
otal Current Assets	751.1	27%	738.5
otal Assets	2,781.0		2,818.5
Shareholders Equity	1,530.8	55%	1,520.3
Financial debt	317.5	11%	321.0
Non current liabilities	587.1	21%	609.5
Current liabilities	345.6	12%	367.7
otal Equity and Liabilities	2,781.0		2,818.5

Intangible assets mainly include the identified assets in the business combinations and the license from Sun Pharma deal on psoriasis

Increase in accounts receivable mainly due to AZ milestone reclassification

Net cash position:

+ Cash and cash equivalents: 396,8 Million

- Financial Debt : 317,5 Million

- Pension Plans: 71,9 Million



Update on Senior Notes Redemption

Financial debt	Interest rate	Amount
Cancelled Senior Notes	4.625%	€324Mn
New Revolving Credit Facility	< 1% *	€250Mn

Impact in the next 4 years ===> €40 Mn savings net of costs

* Revolving Credit Facility with fixed interest rates over a 4 year period



Dermatology



Alfonso Ugarte Executive Vice President Global Commercial Strategy

Q1 2017 Dermatology and Aesthetics

Operational performance

- Total Dermatology declined by 8.6% due in particular to significant destocking of Acticlate[™] in Q1
- Market share for Acne franchise increased during Q1 2017

EU Rx Dermatology Strong

- EU Rx Dermatology growing +6.8% driven by Ciclopoli[®]
- Launch of Skilarence[®] in Q3 2017

Continued progress in Aesthetics

- Organization evolution and rollout in EU in progress
- Expanding indications in EU with ThermiVa[®]
- Symatese agreement in Q1

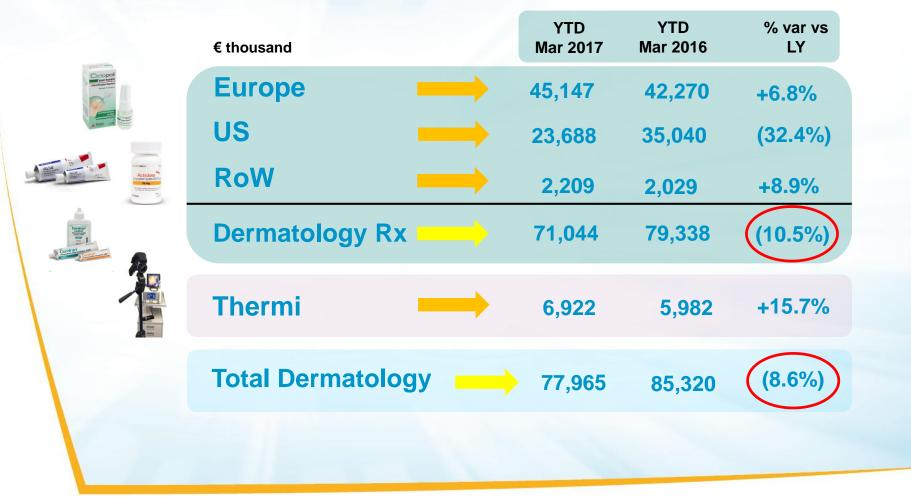
US Rx Dermatology

- TRx growing in Q1 2017
- Launches of Veltin[™] and Altabax[™] performing as expected

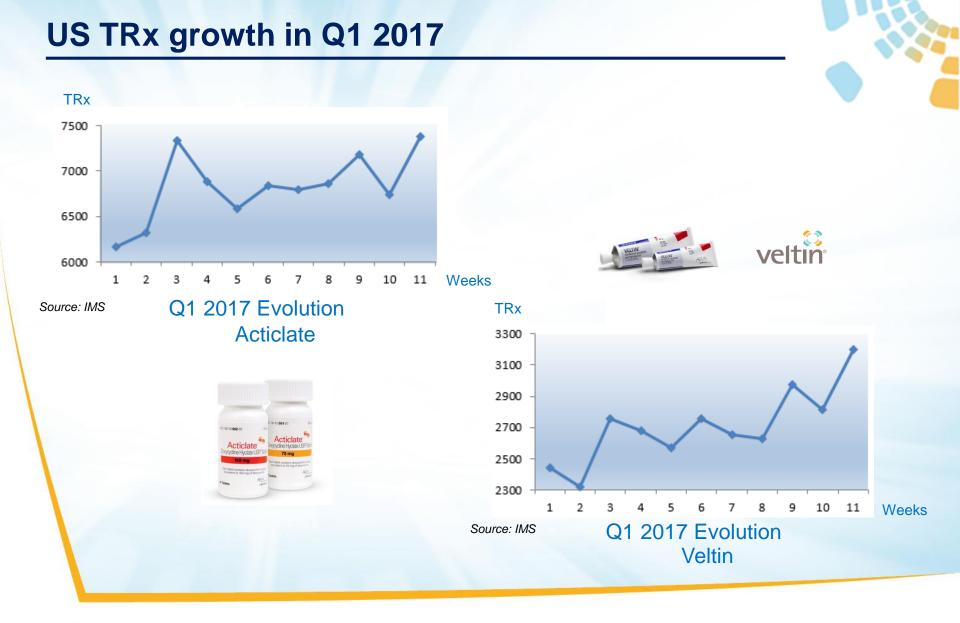
Business Development focused on additional opportunities in Dermatology & Aesthetics



Q1 2017 Dermatology sales performance

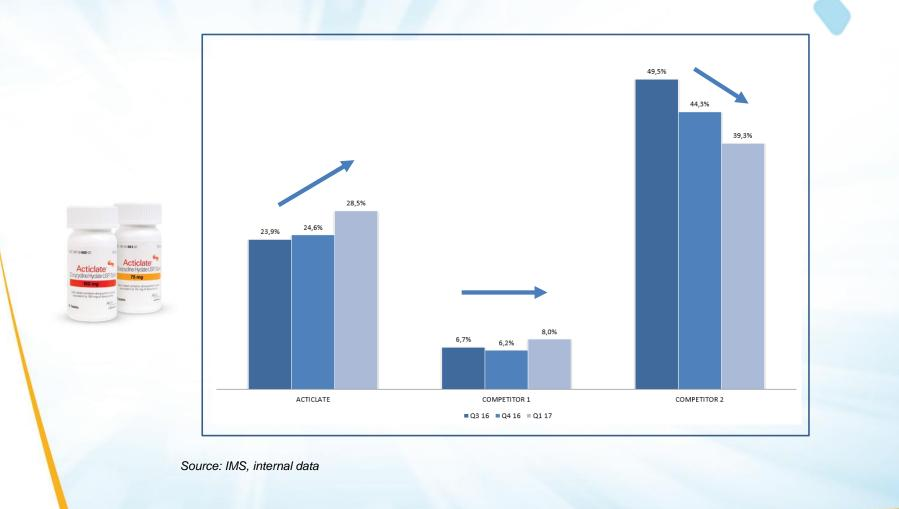








Acticlate: US Market share growth in Q1 2017





Skilarence[®] rollout to begin in Europe in Q3 2017



- Positive opinion for the regulatory approval of Skilarence[®] in all EU member states from the CHMP
- Skilarence[®] is the trade name of a new oral formulation of dimethyl fumarate (DMF)
- It is indicated as a first-line induction and long-term treatment for adults with moderate-to-severe chronic plaque Psoriasis
- In September 2016, Almirall presented results from the BRIDGE phase III trial showing the efficacy and safety of dimethyl fumarate compared to Fumaderm[®]
- Skilarence® is due to be marketed in Europe by Almirall in Q3 2017
- Expected peak sales of over 50 million euros







Bhushan Hardas Executive Vice President Research & Development, CSO

Pipeline progression: Products in clinical phase

Project	Indication	Early Development	Phase II	Phase III	Registration
LAS41008					
(Skilarence [®])	Psoriasis		CHMI	P positive rec	commendation
Tildrakizumab	Psoriasis		Validat	ion of regula	tory filing
P3058	Onychomycosis				
P3073	Nail Psoriasis				
P3074	Androgenetic Alopec	ia			
PAT001	Ichthyosis				
ADP31415	Pemphigus vulgaris				
ADP13612	Rosacea				



Planning for tildrakizumab launch in 2018



- March 2017: validation of the Regulatory Filing of tildrakizumab with the European Medicines Agency (EMA).
- Tildrakizumab is an investigational IL-23p19 inhibitor being evaluated for the treatment of moderate-to-severe plaque Psoriasis.
- The filing includes efficacy and safety data from the pivotal Phase III clinical trials (reSURFACE 1 and 2) that included over 1,800 patients across more than 200 clinical sites.
- · Expected peak sales of over 200 million euros



Symatese strengthens aesthetics portfolio





- Symatese is a leading developer and manufacturer of innovative medical devices with more than 30 years of experience
- A long-term development, technology license and supply agreement has granted Almirall an exclusive license for the commercialization of a new range of Hyaluronic Acid facial fillers worldwide
- Attractive opportunity to enter the injectable facial filler market with a differentiated technology
- · Predictable, natural looking and satisfying results
- The dermal filler market is expected to reach €2.4 bn in 2022 worldwide





Closing remarks



Eduardo Sanchiz CEO

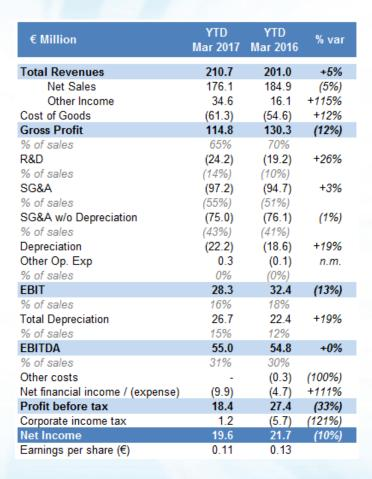
Wrap-up Q1 2017

- Total Revenues and EBITDA progressing in line with FY expectations, all that in the context of a challenging US Dermatology business in Q1 2017
- Good progress of R&D pipeline; CHMP positive opinion for Skilarence[®] and registration of tildrakizumab with EMA
- Maintained a healthy financial position to support potential new transactions
- Further strengthening the global management team
- Reiterating full-year guidance, with significant quarterly phasing impacts; Q1 on track
- Dividend approved by the Annual General Meeting of 0.19 euros per share, payable June 1st



Financial Appendixes

Q1 2017 P&L





Q1 2017 Cash Flow

Cash Flow Statement (€ Million)	Mar 2017 YTD	Mar 2016 YTD
Profit Before Tax	18.4	27.4
Depreciation and amortisation	26.6	22.4
Change in working capital	(68.8)	(25.9)
Restructuring payments	(3.3)	(2.7)
Other adjustments	(23.4)	(7.5)
Tax Cash Flow	8.2	36.8
Cash Flow from Operating Activities (I)	(42.3)	50.5
Financial Income	0.1	0.5
Investments	(11.0)	(2.4)
Divestments	0.4	0.2
Payments of capex suppliers	(1.5)	(5.5)
Changes in scope of consolidation	(7.5)	(415.2)
Cash Flow from Investing Activities (II)	(19.5)	(422.4)
Finance Expense	(7.5)	(7.6)
Debt increase/ (decrease)	(0.6)	-
Cash Flow from Financing Activities	(8.1)	(7.6)
Cash Flow generated during the period	(69.9)	(379.5)
Free Cash Flow (III) = (I) + (II)	(61.8)	(371.9)





Geographical breakdown of Dermatology sales

	Europe	€ thousand	YTD Mar 2017	YTD Mar 2016	% var vs LY
And the second s	Ciclopoli®		8,865	6,887	+28.7%
	Solaraze ®		8,698	9,094	(4.4%)
	Decoderm ®		6,554	6,273	+4.5%
A THE IN	Other EU		21,030	20,016	+5.1%
	Total		45,147	42,270	+6.8%
	US	€ thousand	YTD Mar 2017	YTD Mar 2016	% var vs LY
	US Acne franchi				
		ise (1)	Mar 2017	Mar 2016	LY
	Acne franchi	ise (1)	Mar 2017	Mar 2016 23,337	LY (41.8%)
	Acne franchi Steroids fran	ise (1)	Mar 2017 13,572 5,983	Mar 2016 23,337 8,462	LY (41.8%) (29.3%)

(1) Acticlate[™] + Veltin[™] (2) Verdeso[™] + Cordran[™]



Thermi key highlights



Thermi Expansion

- Increase of Thermi user base in US (more than 2,000 users)
- Sales organization for Thermi in Spain, France and UK
- Thermi warehouse and order desk out of Barcelona, Spain
- Indirect presence in Asia + LATAM
- Sales through Partners in RoW

Performance of Silhouette InstaLift[™]

- More than 300 US physicians trained, with 1000+ expected to be trained during 2017
- Re-order rate from early customers > 60%
- Widespread presence on congress podiums, on-line and traditional media





Sales breakdown by Region



€ thousand	YTD Mar 2017	YTD Mar 2016	% var vs LY
Europe (ex Spain)	72.343	69.331	4%
Spain	54.782	54.022	1%
North America (*)	30.094	44.737	(33%)
Others	18.889	16.790	13%
Total	176.108	184.880	(5%)

(*) Canada, US



Breakdown of the core business



€ thousand	YTD Mar 2017	YTD Mar 2016	% var vs LY	
Ebastel and other (ebastine)	19.334	18.930	2%	
Tesavel & Efficib (sitagliptine)	11.065	11.621	(5%)	
Ciclopoli (ciclopirox)	9.347	6.244	50%	
Solaraze (diclofenac sodium)	8.847	9.103	(3%)	
Oral Acne franchise (doxycycline)	7.232	22.551	(68%)	
Thermi	6.922	5.982	16%	
Decoderm and other (flupredniden)	6.610	6.305	5%	
Veltin (clindamycin & tretinoin)	6.340	785	<i>n.m</i> .	
Almax (almagate)	6.229	6.558	(5%)	
Airtal and other (aceclofenac)	5.543	6.115	(9%)	
Sativex (tetrahidrocannabinol)	5.359	4.501	19%	
Others	83.279	86.184	(3%)	
Total Net Sales	176.108	184.880	(5%)	

Proprietary productsIn-licensing products





For further information, please contact: Pablo Divasson del Fraile Corporate Comms. & Investor Relations Tel. +34 93 291 3087 pablo.divasson@almirall.com

Or visit our website: www.almirall.com

