



Solutions with you in mind

Q3 2011 Financial Results and Business update

November 14th, 2011

Disclaimer

This document includes only summary information and does not intend to be comprehensive. Facts, figures and opinions contained herein, other than historical, are "forward-looking statements". These statements are based on currently available information and on best estimates and assumptions believed to be reasonable by the Company. These statements involve risks and uncertainties beyond the Company's control. Therefore, actual results may differ materially from those stated by such forward-looking statements. The Company expressly disclaims any obligation to review or update any forward-looking statements, targets or estimates contained in this document to reflect any change in the assumptions, events or circumstances on which such forward-looking statements are based unless so required by applicable law.



Q3 Financial Highlights



Solutions with you in mind

Q3 2011 Results Summary

- On track to achieve yearly profit guidance.
- Good gross margin improvement (+110 bps).
- Continued focus on savings (SG&A -3,5%).
- Strong balance sheet, estimated net cash by year end.
- Improved free cash flow generation (+20%).

€ rounded million	YTD Sep 2011	YTD Sep 2010	% Variation
Net Sales	591,9	676,5	-12,5%
EBIT	101,1	146,8	-31,1%
EBITDA	148,0	192,8	-23,2%
Normalized Net Income	93,7	121,9	-23,1%
Free Cash Flow	94,8	79,1	19,8%



Income Statement

€ rounded million	YTD Sep 2011	YTD Sep 2010	% Variation
Net Sales	591,9	676,5	(12,5%)
Gross Profit	371,0	417,0	(11,0%)
% of sales	62,7%	€ 61,6%	
Other Income	76,6	89,7	(14,6%)
R&D	(97,3)	(102,4)	(5,0%)
% of sales	(16,4%)	(15,1%)	
SG&A	(250,0)	(259,0)	(3,5%)
% of sales	(42,2%)	(38,3%)	R
Other Op. Exp	0,8	1,5	(46,7%)
% of sales	0,1%	0,2%	
EBIT	101,1	146,8	(31,1%)
% of sales	17,1%	21,7%	
Depreciation	46,9	46,0	2,0%
% of sales	7,9%	6,8%	
EBITDA	148,0	192,8	(23,2%)
% of sales	25,0%	28,5%	
Sale of noncurrent assets / Other	1,0	0,0	n. m.
Impairment reversals / (losses)	(7,0)	(1,0)	n.m.
Net financial income / (expenses)	(3,7)	(9,4)	(60,6%)
Corporate income tax	(2,6)	(15,4)	(83,1%)
Net income	88,8	121,0	(26.6%)
Normalized Net Income	93,7	121,9	(23,1%)
Earnings per share (€) (1)	0,53 €	0,73 €	
Normalized Earnings per share (€)	0,56 €	0,73 €	
Nu. of employees end of period	2.795	3.022	(7,5%)
(1) Number of shares at the end of the period			

110bps improvement despite price pressures.

Q3 R&D investment starts to reflect the initiation of aclidinium + formoterol phase III.

Savings in SG&A linked to organizational efficiencies and 2010 restructuring costs. On track to achieve the € 7 MM target.

Normalized Net Income in line with guidance (high twenties percentage decline).



Balance Sheet

€ rounded million	September 2011	% of BS	December 2010
Goodwill	271,3	17,8%	271,9
Intangible assets	362,8	23,8%	382,8
Property, plant and equipment	146,4	9,6%	154,8
Financial assets	10,2	0,7%	10,2
Other non current assets	197,5	13,0%	189,0
Total Non Current Assets	988,2	64,8%	1.008,7
Inventories	94,9	6,2%	87,9
Accounts receivables	88,8	5,8%	103,8
Cash & equivalents	338,2	22,2%	312,9
Other current assets	13,9	0,9%	23,4
Total Current Assets	535,8	35,2 %	528,0
Total Assets	1.524,0		1.536,7
Shareholders equity	859,1	56,4%	819,3
Financial debt	289,0	19,0%	297,5
Non current liabilities	185,6	12,2%	206,8
Current liabilities	190,3	12,5%	213,1
Total Equity and Liabilities	1.524,0	12,570	1.536,7

Net Debt as of 30 September 2011:

€ 11 MM *

x 0,1 EBITDA 2010

^{*} **Net Debt =** € 288,9 MM Financial Debt **-** € 338,1 MM Cash and Equivalents **+** € 38,2 MM Pension Liabilities



Cash Flow

£ rounded million	YTD	YTD	
€ rounded million	Sep 2011	Sep 2010	
Profit Before Tax	91,4	136,4	
Depreciation and amortisation	46,9	46,0	
Change in working capital	(3,8)	(1,8)	
Other adjustments	(21,8)	(44,6)	
Cash Flow from Operating Activities (I)	112,7	136,0	
Financial Income	6,5	2,3	
Investments	(25,2)	(60,4)	
Divestments	0,3	0,7	
Other cash flows	0,5	0,5	
Cash Flow from Investing Activities (II)	(17,9)	(56,9)	
Finance Expense	(11,2)	(12,7)	
Dividends distribution	(47,4)	(55,1)	
Debt increase/ (decrease)	(4,0)	15,2	
Other cash flows	(7,0)	(0,7)	
Cash Flow from Financing Activities	(69,6)	(53,3)	
Cash Flow generated during the period	25,3	25,8	
Free Cash Flow (III) = (I) + (II)	94,8	79,1	

Free Cash Flow

+20 %



Key financial takeaways

In line to achieve yearly objectives

- On track to meet 2011 profit guidance.
- Continued focus on savings.
- Estimated net cash by year end.
- Solid Free Cash Flow expected in Q4.



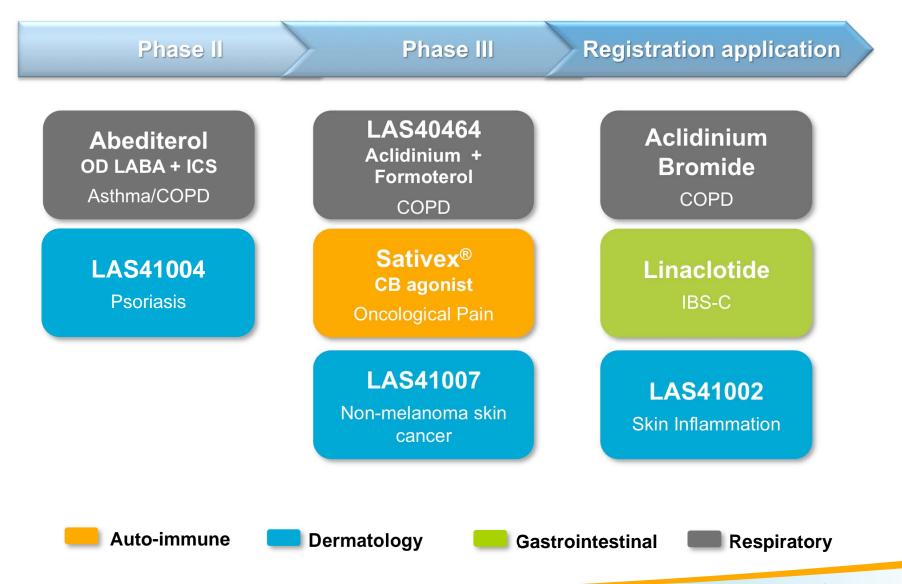
Pipeline and Regulatory update



Solutions with you in mind

A pipeline with significant upside

Preclinical and phase I projects not included





Aclidinium bromide: Key takeaways from ERS 2011

Well attended symposium with leading KOLs presenting phase III results:

- Maximum bronchodilation from the first day, which is sustained over time and superior during the night compared to tiotropium.
- Significant improvement in health status, symptoms, use of relief medication, exercise tolerance and exacerbation rate.
- Well-tolerated with a similar incidence of anti-cholinergic adverse events to placebo.
- Genuair® is a novel, 2 –step, patient friendly device.

"...aclidinium bromide improves breathlessness and reduces the impact of symptoms throughout the day, as well as improving lung function."

Professor Paul Jones, St George's Hospital, University of London



Linaclotide: Key takeaways from EUGW

Linaclotide profile arising

- A first in class compound acting locally in the gut and minimally absorbed.
- Clinically significant reduction in pain and constipation, hallmarks of IBS-C.
- Met all 23 European and additional endpoints with statistical significance.
- Improved all IBS-C symptoms on first week and the effect lasted for the whole treatment period.
- Excellent tolerability, with only 8% of patients discontinuing treatment.

"...phase III trials show that linaclotide provided relief for a up to 26 weeks from the symptoms from irritable bowel syndrome with constipation. Importantly in these studies linaclotide had a favourable safety profile."

Professor Anthony Lembo, Beth Israel Deaconess Medical Center, Boston



Key takeaways from ECTRIMS

A safe and efficacious new option for MS spasticity sufferers



- Data presented from three phase III trials involving 1,500 MS patients.
- Sativex® showed evidence of long term efficacy in symptom improvement in patients with moderate to severe spasticity due to MS who have not responded adequately to other anti-spasticity medication.

"...Sativex® has proven to reduce the severity of symptoms and improve patients quality of life and functional status (...), meaning that they can undertake every day tasks more easily. Also, importantly, clinical experience to date has demonstrated that tolerability profile of this medicine is favourable with limited relevant adverse effects."

Professor H.P. Hartung, Chair of Neurology at Heinrich-Heine University, Düsseldorf



Almirall's growth platforms

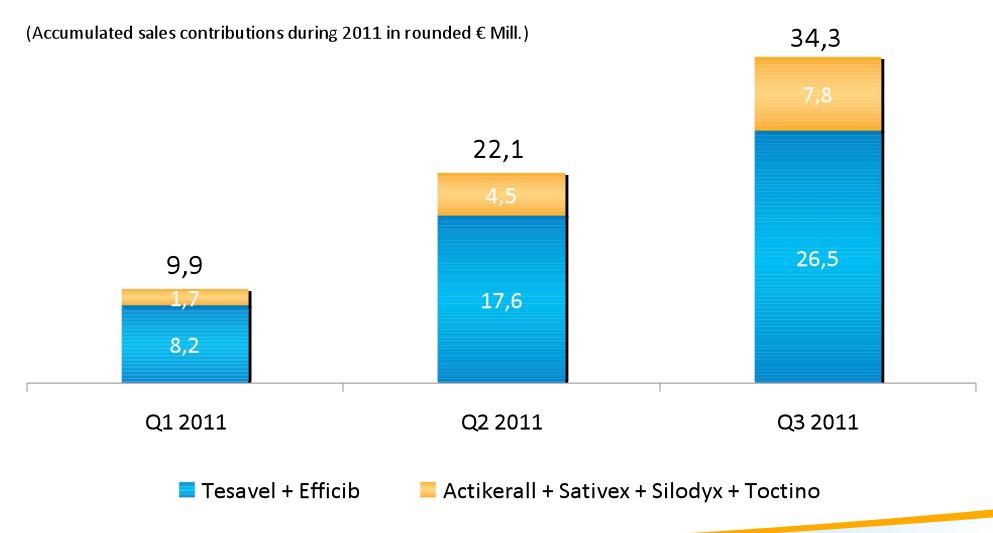
Luciano Conde, COO



Solutions with you in mind

New product cycle unfolding

€ 34 MM sales as of Q3 from recent launches





Aclidinium bromide, an effective treatment option

COPD fast facts

- COPD affects 210 million worldwide and is projected to be the third leading cause of deaths by 2020.
- COPD global market is currently worth \$8.6b with a growing diagnosed patient base.
- LAMA space is well entrenched as mainstay of COPD treatment with strong double-digit growth in key countries.
- Unmet needs in COPD still prevail; halt disease progression, round-the-clock symptom control, improvement in exacerbation management, less side effects and easier to use inhalers.
- Aclidinium bromide has proven to be an effective treatment option for COPD patients and could address many of these unmet needs.



Aclidinium differentiation vs. existing therapies

- Maximum efficacy from the 1st day of treatment and sustained over time.
- Round-the-clock symptom control; early morning, day and night.
- Superior bronchodilation during nighttime compared to tiotropium.
- Clinically relevant improvements in quality of life and less use of rescue medication.
- Reduction in exacerbations rate and improvement in exercise tolerance.
- Well tolerated, low incidence of anticholinergic side effects (similar to placebo).
- Novel multi-dose, patient preferred, easy-to-use inhaler.

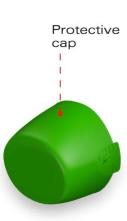


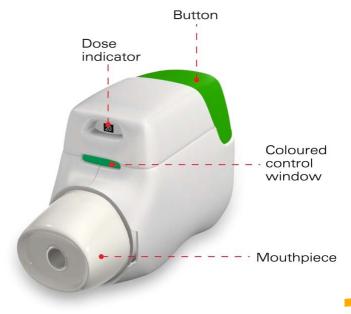
Genuair®: superior inhalation device

Almirall's design to address patients' unmet needs

What makes our inhaler different?

- ✓ A ready-to-use (pre-loaded) multi-dose device.
- ✓ Simple 2-step inhalation process: press and inhale.
- ✓ Multiple feedback of correct inhalation: coloured window and click.
- ✓ Preferred* device by all patients type.





^{*} Vs HandiHaler, Diskus, Turbohaler, Respimat and Aerolizer



Linaclotide (I)

IBS-C fast facts

- IBS is a highly prevalent disease affecting 11.5% of European population.
- IBS is a well recognized multifactorial disease with no organic cause attributable to the different abdominal and bowel symptoms experienced.
- One third of patients with IBS are thought to have IBS-C.
- The quality of life of IBS patients is affected more than that of patients with asthma, migraine or GERD.
- The level of satisfaction with currently approved therapies such as antispasmodics and laxatives is low.



Linaclotide (II)

Compound profile

- Novel first-in-class compound for the treatment of IBS-C.
- Once-a-day oral capsule.
- Acts locally in the GI tract and is minimally absorbed.
- Clinical studies involving nearly 1,600 patients with IBS-C have demonstrated sustained efficacy and a clean safety profile.
- Submitted for approval in EU in Sept. 2011 for the treatment of moderate to severe IBS-C.
- Almirall holds commercial Pan-European rights.



Sativex® (I) Product fast facts



- Sativex® is a first-in-class option indicated to treat high need patients with multiple sclerosis spasticity (MSS), who have failed to gain benefit from currently available treatments.
- Nearly 700.000 people in Europe have MS, of which, up to 80% present spasticity (muscle rigidity).
- It is estimated than less than a third of MSS sufferers receive treatment.
- Sativex® launch represents the first new therapeutic solution to treat this symptom in over 10 years.
- Positive product feedback coming from both physicians and patients in launched countries. Strong uptake in key German market.



Sativex® (II) Product roll-out status



Marl	keted by Almirall in 2011		Launches exp	ected in 2012
	Germany		Sweden	Austria
	Spain		Czech Republic	Italy
	Denmark			

- ✓ Second MRP wave expected before the end of the year.
- ✓ Phase III ongoing in oncological pain.
- ✓ Expected to be in our top 15 product list in 2012.



Key takeaways

Aclidinium bromide

Linaclotide

Sativex®

- Monotherapy submitted in 2011 for approval in US and EU.
- Well positioned to be the 2nd LAMA in the COPD market.
- EU partnering discussions in good progress.

- Submitted for approval in 2011 for IBS-C in Europe.
- First-in-class treatment with unique efficacy and safety profile.
- No IBS-C product approved by EMA so far.

- Launched by Almirall in three European countries in 2011.
- Four additional launches planned in 2012, reaching Almirall's top 15.
- Phase III ongoing in oncological pain.



Strategic considerations and mid term outlook



Solutions with you in mind

Achievements since IPO (I)

Successful internationalisation and pipeline strengthening

	2007	e2011	
International Sales % of total sales	€ 271 MM 34%	c. € 390 MM <i>c. 50%</i>	
Affiliates	7	12	
R&D expense % of total sales	€ 122 MM 15%	€ 140-150 MM 17-18%	
Projects in phase III and beyond	2	9	
			1

(rounded figures)



Achievements since IPO (II)

Strong track record in Corporate Development

13 Major agreements completed

2 acquisitions



8 license-in deals



3 license-out deals

with

- Disciplined financial criteria
- ✓ Successful integrations
- ✓ Unlevered Balance Sheet

Strategic rationale

- ✓ Enhance internationalisation
- ✓ Share R&D risk / rewards
- ✓ Launch new products cycle

Contributions to sales as of end of Q3 2011

22%



Gross Margin to remain relatively stable in the mid-term

Growth of proprietary drugs

Manufacturing synergies

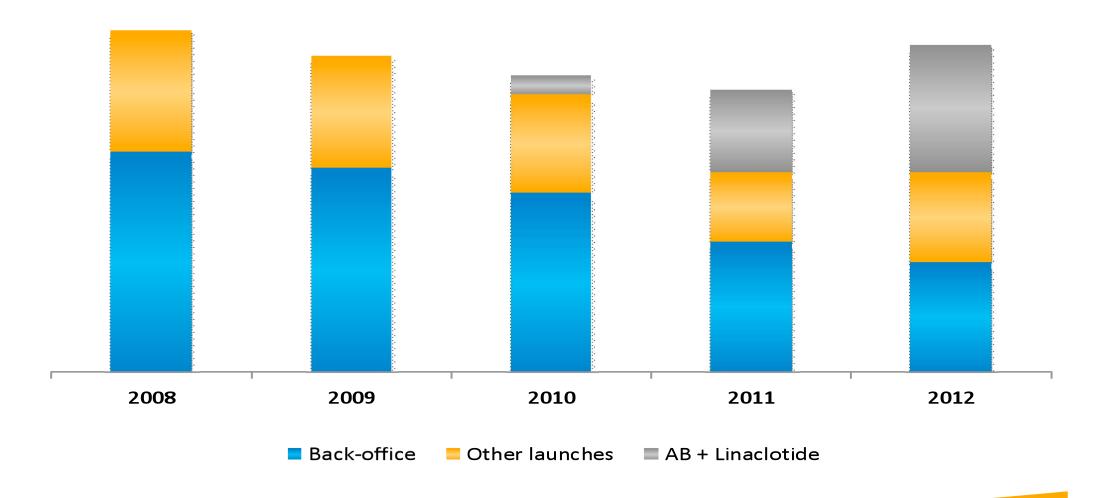
Phasing out of dilutive toll manufacturing business

Price discounts in Spain



SG&A Evolution

Fueling new launches, streamlining back-office



Underlying assumptions 2012-14

Based on current legislation

- Other Income: significant increase vs 2011.
- R&D: sustained investment vs 2011.
- SG&A: steadily growing investments in new launches mitigated by continued cost focus and partnering.
- Sativex[®] launched in four additional countries in 2012.
- Aclidinium bromide and linaclotide launched in H1 2013.
- Any new license or acquisition not included.



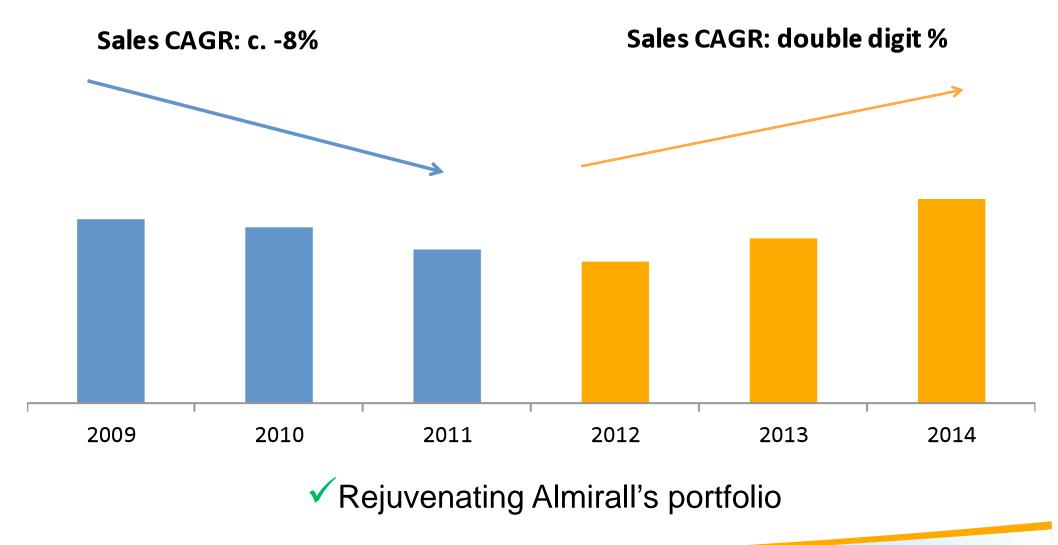
Guidance 2012-14

Barring unforeseen circumstances

	2012		2014	
Sales (€ MM)	Similar trends than in 2011	Revenues to accelerate sharply		
Normalized Net Income (€ MM)	Lower decline than in 2011	Lag effect on profitability	Profit growth	



Transition of Almirall's portfolio, barring unforeseen circumstances



Strategic priorities looking forward

Effectively prepare, launch and grow our new products

Manage the P&L transition

Prepare the organization for the future growth



Almirall as an investment proposition



International R&D driven company with significant pipeline upside

- Solid financial fundamentals.
- Growing international business.
- Leverage potential from new product wave.
- Strong track record in corporate development.
- Unlevered Balance Sheet.



Appendixes

Q3 Highlights

£ rounded million	2011	2010	%	
€ rounded million	3Q	3Q	Variation	
Net Sales	165,4	207,5	(20,3%)	
Gross Profit	103,1	124,6	<i>(17</i> ,3%)	
% of sales	62,3%	60,0%		
Other Income	25,3	28,6	(11,5%)	
R&D	(34,5)	(33,0)	<i>4</i> ,5%	
% of sales	(20,9%)	(15,9%)		
SG&A	(72,8)	(77,6)	(6,2%)	
% of sales	(44,0%)	(37,4%)		
Other Op. Exp	(0,1)	(0,5)	(80,0%)	
% of sales	(0,1%)	(0,2%)		
EBIT	21,0	42,1	<i>(</i> 50,1%)	
% of sales	12,7%	20,3%		
Depreciation	15,8	15,4	2,6 %	
% of sales	9,6%	7,4%		
EBITDA	36,8	57,5	(36,0%)	
% of sales	22,2%	27,7%		
Sale of noncurrent assets / Other	0,2	0,1	100,0%	
Impairment reversals / (losses)	(5,8)	0,0	n.m.	
Net financial income / (expenses)	1,5	(6,4)	(123,4%)	
Tax	4,1	(1,7)	n.m.	
Net income	21,0	34,1	(38,4%)	
Normalized Net Income	25,1	34,5	(27,2%)	

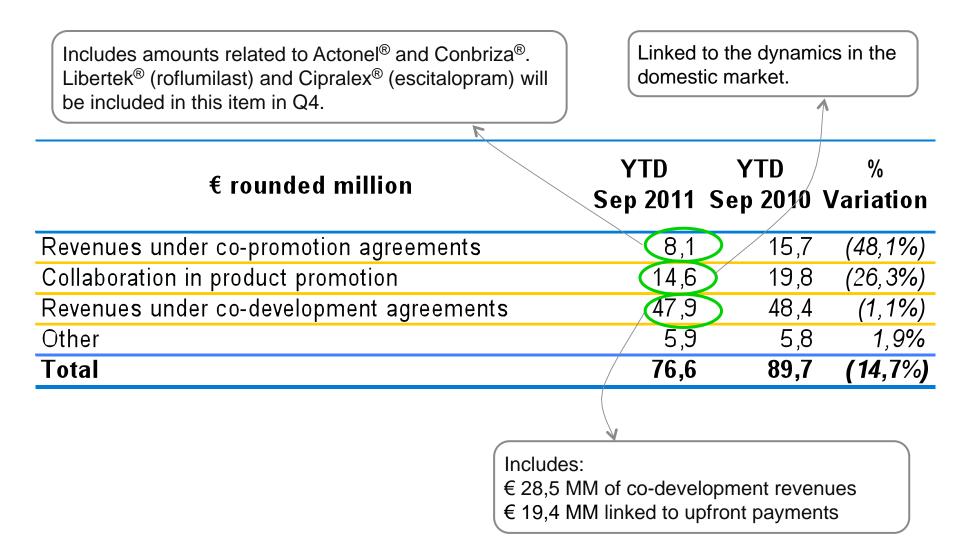
Gross Margin improved 230bps (despite price pressures) linked to higher share of proprietary products .

Acceleration of cost discipline vs. Q2 (-3,4%).

Impairment linked to the cancellation of the derma projects.



Zoom in – Other Income





Sales by Region

€ rounded million	YTD Sep 2011	YTD Sep 2010	% Variation	% of sales
Spain	305,2	383,0	(20,3%)	51,6%
Rest of Europe and Middle East	222,8	219,0	1,8%	37,6%
Africa, America & Asia Pacific (AAA)	51,8	52,1	(0,5%)	8,7%
Corporate sales	12,1	22,5	(46,3%)	2,0%
Total	591,9	676,5	(12,5%)	100,0%

Highlights

- International sales nearly 50% of total with an increased weight on sales from proprietary products.
- Lower corporate sales reflects phasing out of low margin toll manufacturing business.



Breakdown of the core business

Proprietary productsIn-licensing products

€ rounded million	YTD	YTD	%	Presence	
C Tourided Illinion	Sep 2011	Sep 2010	Variation	Spain	Intl.
● Ebastel [®] and others <i>(ebastine)</i>	90,3	91,7	(1,5%)	\checkmark	\checkmark
● Plusvent [®] (salmeterol & fluticasone)	41,4	43,4	(4,8%)	\checkmark	
● Almogran [®] and others (<i>almotriptan</i>)	40,9	38,0	7,7%	\checkmark	\checkmark
Parapres [®] (candesartan cilexetile)	35,8	34,0	5,1%	\checkmark	
● Esertia [®] (escitalopram)	28,0	48,4	(42,3%)	\checkmark	
Prevencor [®] (atorvastatin)	27,3	61,5	(55, 7%)	✓	
 Tesavel[®] (sitagliptin) + Efficib[®] (sitagliptin+metformin) 	26,5	16,9	57,2%	✓	
 Airtal[®] and others (aceclofenac) 	23,1	29,1	(20,4%)	✓	✓
Solaraze® (diclofenac sodium)	18,8	18,1	4,1%		✓
• Opiren [®] (<i>lansoprazole</i>)	18,8	24,9	(24,4%)	\checkmark	
Almax [®] and others (<i>almagate</i>)	13,6	15,9	(14,4%)	✓	\checkmark
 Decoderm[®] and others (fluprednidene) 	13,5	13,0	3,8%		✓
Balneum® (soya oil)	13,5	13,7	(1,5%)	✓	✓
Pantopan [®] (<i>pantoprazole</i>)	13,2	13,6	(3,2%)		✓
Dobupal [®] (venlafaxine)	12,7	22,7	(44,1%)	✓	
Other	174,6	191,6	(8,9%)	✓	✓
Total	591,9	676,5	(12,5%)		



Net Sales breakdown by main Therapeutic Area

€ rounded million	YTD Sep 2011	YTD Sep 2010	% Variation
Respiratory	137,3	142,3	(3,5%)
Gastrointestinal*	117,6	115,0	2,3%
CNS	95,1	123,0	(22,7%)
Dermatology	88,3	7, 89	(1,6%)
Cardiovascular	84,4	119,6	(29,5%)
Osteomuscular	40,7	47,9	(15,0%)
Urological	14,9	12,3	21,0%
Other	13,6	26,6	(49,0%)
Total Net Sales	591,9	676,5	(12,5%)

Highlights

- Positive evolution in gastrointestinal and urological, led by Efficib® &Tesavel® and Silodyx®, respectively.
- Cardiovascular and CNS drawing back due to trends in Prevencor[®], and Esertia[®] and Dobupal[®] respectively.



^{*} Includes Alimentary tract and Metabolism

For further information, please contact:

Jordi Molina
Investor Relations and Corporate Communications
Ph. +34 93 291 3087
jordi.molina@almirall.com

Or visit our website: www.almirall.com

